FOR ADDITIONAL INFORMATION ON ISUZU'S FULL LINE OF LOW CAB FORWARD TRUCKS, PLEASE VISIT

**WWW.ISUZUCV.COM** OR CALL **(866) 441-9638** 



All photographs, illustrations, equipment and technical data in this brochure are based on the latest information available at the time of publication. Isuzu Commercial Truck of America, Inc. reserves the right to make changes at any time, without notice, in prices, colors, materials, equipment, specifications and models and to discontinue models or equipment. Isuzu vehicles are assembled from component parts manufactured by Isuzu Motors Limited, its affiliated companies and by independent suppliers who manufacture such components to Isuzu's exacting standards for quality, performance and safety. Some vehicles are shown with optional equipment. Some equipment is dealer installed. Visit your authorized Isuzu dealer for warranty and other details. NPR and NPR-HD are trademarks of Isuzu Motors Limited. Truck bodies represented herein are products of Supreme Corporation, Morgan Corporation, Knapheide Manufacturing Company and Thermo King. Android Auto is a trademark of Google LLC. Apple Carplay is a registered trademark of Apple Inc. Mobileye is a trademark of Mobileye Vision Technologies LTD. Bluetooth is a registered trademark of Bluetooth SIG, Inc. SiriusXM is a trademark of Sirius XM Radio Inc. HD Radio is a registered trademark of IBiquity. Facebook is a registered trademark of Facebook, Inc. Instagram is a registered trademark of Instagram, LLC. Twitter is a registered trademark of Twitter, Inc. YouTube is a registered trademark of Google Inc. Neither Isuzu Commercial Truck of America, Inc. nor Isuzu Motors Limited are sponsored by or affiliated with these platforms. Copyright © 2021 Isuzu Commercial Truck of America, Inc. Mt 10284



# **MORE THAN A CHASSIS**

Harmony is what we strive for with our customers. The mediumduty truck market offers customers a number of options to choose from, but when they choose Isuzu, it means something more to us. We are *more than a chassis*, and we aim to show that to each of our customers.

Sure, Isuzu's legendary reliability is a testament to how well our trucks are built. They are put to the test every day, from the harsh environments of construction to the stop-n-go of home delivery. At every turn, we are there to support

MER

ISUZU

Isuzu truck owners with robust warranties, quality parts, and excellent maintenance at more than 300 authorized Isuzu dealerships and service facilities.

## Isuzu has been the best-selling low cab forward truck in America every year since 1986.

That wouldn't be possible if our customers bought one Isuzu truck and then switched to another brand. But they don't--they come back, year after year, truck after truck. Decades of performance and millions of miles of reliability have made Isuzu a leader in the medium-duty segment.

We are *more than a chassis* to hundreds of thousands of owner-operators and fleet managers that can attest to the great performance of Isuzu trucks and to our brand support. There isn't just one reason to choose Isuzu but many compelling reasons. Owning an Isuzu truck is just the beginning of a relationship -- we aim to . . prove that Isuzu trucks are more than a chassis.



iSuzu



## THE #1 BEST SELLING LCF **TRUCK IN AMERICA SINCE 1986**



## N-SERIES GAS **POWERING THE FUTURE OF MEDIUM-DUTY TRUCKS**

The 6.6-liter V8 gasoline powertrain has been engineered to exceed future emission standards while generating *more power* and torque than previous gas engines. Engineers are often challenged with lofty goals, and that was definitely the case when creating this engine.



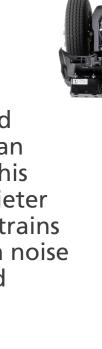
The rigorous driving demands of medium-duty trucks require a durable powertrain. Integral to this is a cast-iron block specifically designed for heavy-duty use with channels incorporated for jet-spray piston cooling to help the engine run cooler and *more efficiently*. Additionally, an aluminum head design incorporates direct injection, variable valve timing, and an air intake humidity sensor that manages the 6.6-liter

across eight cylinders for an optimum fuel burn is yet another benefit.


The engineered cooling and fuel delivery systems, coupled with a higher compression ratio, make this engine highly efficient and produce less emissions. It also provides an impressive 350 horsepower and 425-lb.-ft. of torque; the broader torque band gives the driver plenty of power and great response even with full loads. All of this generated at under 4500 rpms and with an impressive, quiet operation. This engine runs smoother and quieter than previous gasoline powertrains in Isuzu trucks, lowering cabin noise and vibration for an enhanced driving experience.

Once again, the engineers have exceeded their lofty goals. They have done *more for our* environment by lowering greenhouse gases and have given drivers a *more capable* and powerful Isuzu truck.

### displacement. Because of these technologies, this engine is a sipper and not a gulper. Directing air and fuel with precision









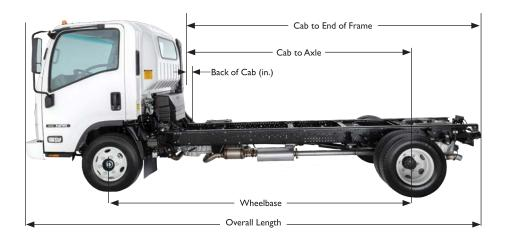
# LESS IS MORE. MORE IS BEST.

The Isuzu low cab forward (LCF) design is known for providing outstanding visibility and maneuverability. These two advantages alone make Isuzu trucks easier and safer to drive. Our multiple wheelbases give N-Series customers a choice of body sizes up to 20 feet in length -- giving you *more choices, more driver benefits, and less hassle* when navigating the road ahead. *Less is more and more is best*.

### **EFFICIENT OVERALL LENGTH**

Conventional cabs have to be longer in order to accommodate a forwardmounted engine. In contrast, Isuzu LCF cabs are positioned above the engine with *less forward mass*. This efficient design gives LCF owners *more Cab to Axle (CA) space* compared to conventional cabs with equivalent wheelbases, allowing:

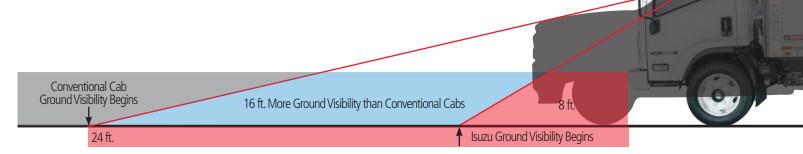
- Up to 4-ft. longer bodies on equivalent wheelbases to accommodate *more cargo*
- Body sizes from 10 to 20 ft. in length. This versatility gives you
  more choices when upfitting your next N-Series truck
- *More maneuverability*. When equal body sizes are mounted on a conventional cab truck and a low cab forward truck, the low cab forward truck has a shorter overall vehicle length providing *more maneuverability* with equal cargo loads.



## **INCREASED FORWARD VISIBILITY**

Less forward mass gives the driver and passengers more visibility compared to traditional cabs. This not only helps to make driving an Isuzu truck easier, but also helps to enhance safety for the driver. Urban areas are known for their tight quarters, and being able to see obstacles and pedestrians more clearly gives the driver an advantage when navigating in the city.

The Isuzu N-Series provides 16 ft. more ground view than a conventional cab for better forward visibility. The N-Series cab design provides a clear view of the ground at just about 8 ft. ahead of the cab. Conventional cabs' ground view begins around 24 ft.



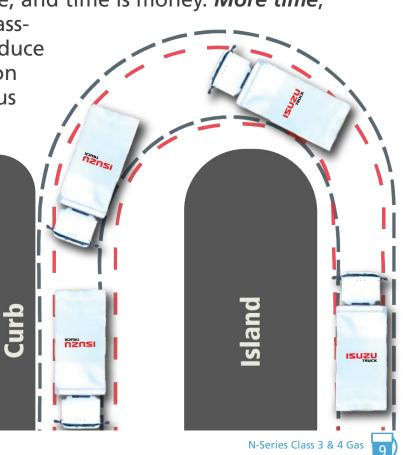
### 3-POINTERS ARE GOOD FOR BASKETBALL, NOT SO MUCH IN TRUCKING

Fewer three-point turns saves time, and time is money. More time, more money. Isuzu trucks have classleading turning radiuses which reduce the amount of three-point turns on any given route. The turning radius also helps the driver when parking and backing into tight spaces for exceptional maneuverability.

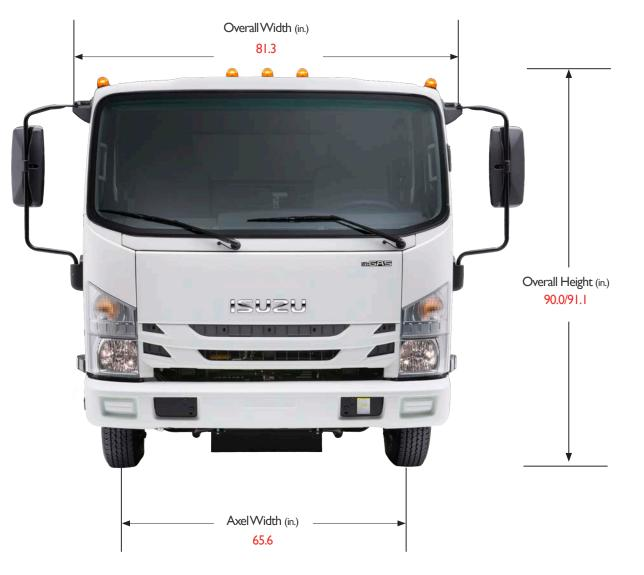
The Isuzu N-Series best-in-class turning radius is achieved with the LCF cab design and the inner wheel cut (49.5° - 16" tires, 46.5° - 19.5" tires).

Isuzu N-Series Turning Radius

Turning Radius of Conventional Cab



# **DIMENSIONS & CAPACITIES**



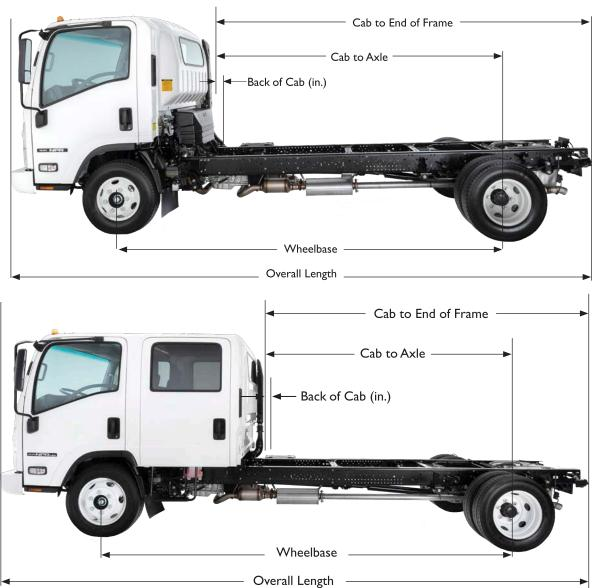
### **STANDARD CAB**

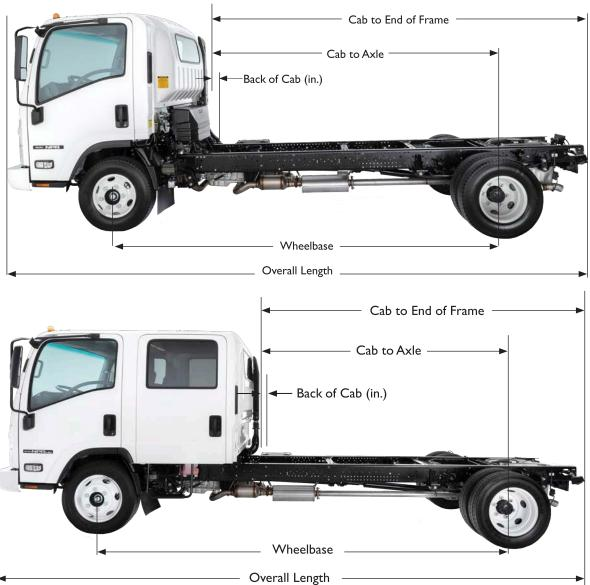
	NPR		NPR-HD			
Wheelbase (in.)	Curb Weight (lbs.)	Body Payload (lbs.)	Curb Weight (lbs.)	Body Payload (lbs.)		
109.0	5,204	6,796	5,559	8,941		
132.5	5,297	6,703	5,65 I	8,849		
150.0	5,341	6,659	5,696	8,804		
176.0	5,400	6,600	5,756	8,744		
CREW CAB						
			(			

### 150.0 5,905 6,095 6,210 8,290 176.0 5,967 6,033 6,271 8,229

# 2021 ISUZU N-SERIES GAS

Wheelbase (in.)	Cab to Axle (in.)	Cab to End of Frame (in.)	Back of Cab (in.)	Overall Length (in.)	Body Length (ft.)		
109.0	86.5	129.6	7.7	200.5	10-12		
132.5	110.0	153.1	7.7	224.0	14		
150.0	127.5	170.6	7.7	241.5	16-18		
176.0	153.5	196.6	7.7	267.5	18-20		
CREW CAB							
150.0	88.5	131.6	5.0	241.5	12		
176.0	114.5	157.6	5.0	267.5	16		

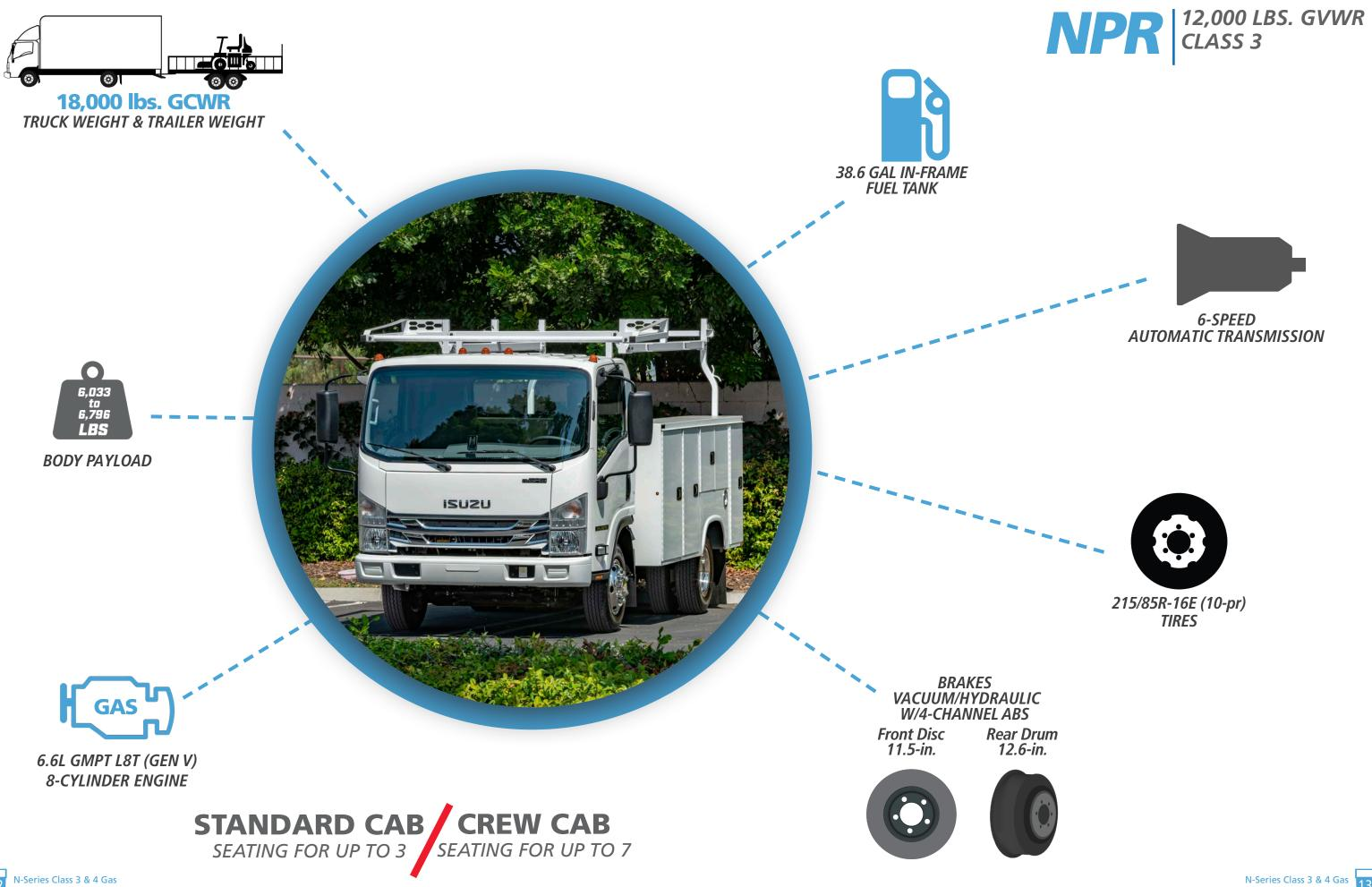






### **STANDARD CAB**



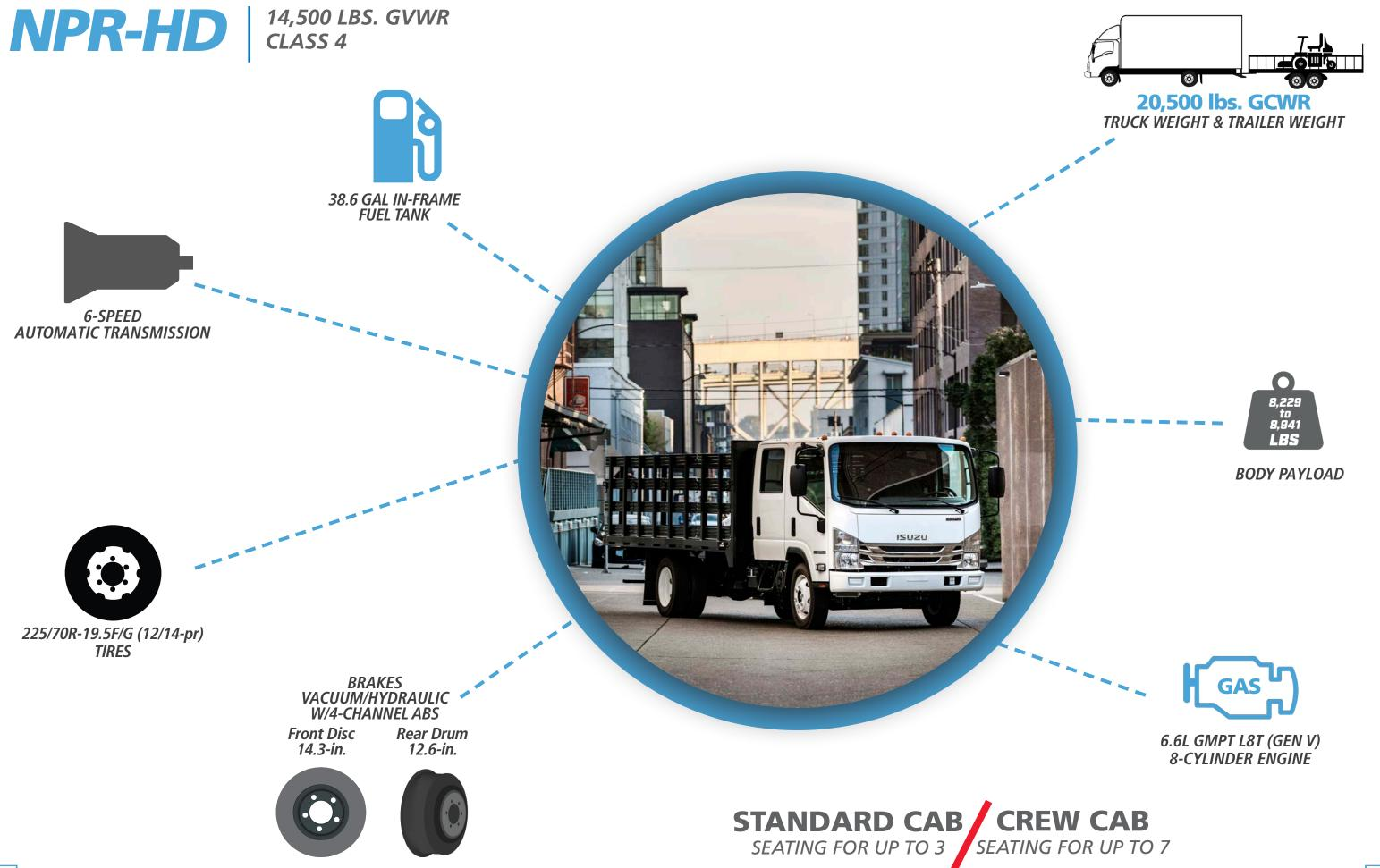




N-Series Class 3 & 4 Gas









# ACCESSORIES



**KEYLESS ENTRY** 

Conveniently locks and unlocks all cab doors at the push of a button. Two transmitters included.



**TOUCHSCREEN AUDIO SYSTEM** The Alpine iLX-207 is equipped with a convenient touchscreen display and provides 200 watts of sound. This versatile system works with Apple CarPlay®

and Android Auto™ which give you access to a number of smartphone apps including navigation. It is also equipped with built-in Bluetooth®, SiriusXM connectivity (antennae and subscription required), an HDMI input, an HD Radio<sup>™</sup> tuner and more. A USB port and AUX input are also included.

A backup camera is also available with the system. When ordering the audio system, select this upgrade to enhance your driving experience and safety. The camera is reverse-linked and projects an image with quidelines on the display.



**POWER / HEATED MIRRORS** 

Heated flat and convex mirrors with or without dual remote controls. Heated flat and convex mirrors prevent fogging and ice collection with a guick push of a cab switch. For added convenience, available remote controls allow the driver to guickly adjust the angle of the flat or convex mirror.



To help maximize fuel efficiency, the customdesigned Isuzu air deflector directs air over the top and around the sides of body to reduce drag.



Chrome-accented grille enhances styling.



**HIGH---VISIBILITY RED SEATBELTS** 

Red seatbelts provide guick visual verification that seat belts are being worn to conform with safety regulations (driver and passenger seats only).

engine warm-up.

### **Other Optional Equipment:**

•

- Front Fascia Protector

### FIRE EXTINGUISHER & REFLECTOR KIT

Meets DOT specifications for Regulation 393.5 Provides driver safety and the ability to extinguish any potential danger. Custom engineered box to fit specifically in rear cargo organizer.



**MOBILEYE**<sup>®</sup>

This passive safety system provides alerts and warnings for enhanced safety. The system incorporates Forward Collision Warning, Pedestrian Collision Warning, Lane Departure Warning and Headway Monitoring and Warning.



**SEAT COVERS** 

Designed and tailored for a custom fit, these seat covers help reduce seat wear and tear to protect your investment while enhancing the look and feel of the cabin. Available on standard and crew cab models.



SUSPENSION SEAT

Designed to increase driver comfort and help reduce fatigue, the suspension seat dampens the impact of rough road surfaces and can be adjusted for personalized settings. Not available on crew cab.





**BLOCK HEATER & RECEPTACLE** 

Warms engine coolant for more efficient cold engine start up. Reduces the need for prolonged



Alarm sounds when the vehicle is placed in reverse. Audible warning alerts any nearby people that the vehicle is backing up.

• Spare Keys (2 additional keys)

102-in. Side Mirror Bracket

• Speed Limiting to 65 mph

## RELIABLE. PREDICTABLE. TRUSTWORTHY.

## STANDARD WARRANTY

	Warranty Limitations (Time or Mileage, Whichever Comes First)		
	Time in Years	Vehicle Miles	
Basic	3	36,000	
Engine	5	75,000	
Transmission Drive Axle Drive Shaft Front Axle I Beam	5	75,000	
Frame Rails	3 5*	36,000 Unlimited*	
Engine Emissions Control System - Federal	5	50,000	
Emission Control System (NPR model) - California	3	50,000	
Emission Control System (NPR-HD model) -California	5	50,000	
Tires	2	24,000	
Corrosion (Rust Through)	4	Unlimited	

\*After 3 years or 36,000 miles, coverage is 50% labor and parts for up to 5 years. See your authorized Isuzu dealer for warranty details.

## **QUALITY PROGRAMS**

What do Isuzu trucks have that others don't? It's not just multiple wheel choices, chrome grilles and the latest bells and whistles. It's more than that. The best low cab forward truck is backed by our unrivaled product and customer support, a best-inclass warranty, and a low cost of ownership. It's the intangibles and so much more. Our customers' loyalty is due to our quality product and the support we back it with.



Your truck's maintenance is vital to keeping it on the road and performing its best. That is why every new Isuzu gas truck comes with a complimentary oil coverage plan. It is more than just an oil and filter change every 7,500 miles. This maintenance plan covers lubricating the chassis and checking your tire pressure. This plan covers your truck for two years or 30,000 miles, whichever comes first.



Preventive maintenance increases your operating efficiency and maximizes your fuel economy. This comprehensive program protects you against increasing labor and parts costs for three to six years. PSMP also guarantees you "Priority" treatment during your service visits and when roadside assistance is needed. And, any unused portion of your PSMP can be rolled into your next purchase, transferred to the next owner, or refunded to you.



Protecting your investment beyond the standard warranty assures you a high level of protection against costly repairs. This optional limited warranty also extends Roadside Assistance for the duration of the warranty. Warranty coverages are determined by the mileage of the vehicle and the number of years from the delivery date. See your authorized Isuzu dealer for warranty details.



**Call 866.441.9659 – 24/7/365 –** It is as simple as that when you're in need. Roadside Assistance is standard for the first three years (unlimited miles) on Isuzu gas trucks. It covers tows, jump starts, lock outs, and fueling (owner is responsible for cost of fuel).



Specifically-designed replacement parts developed for Isuzu trucks are approved for all warranty repairs and carry a one-year unlimited mile warranty. See your Isuzu dealer for warranty details.



Isuzu FleetValue Parts are designed to provide a low cost of ownership, safe operation of your truck, and superior quality. We ensure that FleetValue Parts meet OEM standards and back them with a one-year unlimited mile warranty. See your Isuzu dealer for warranty details.



Isuzu Finance of America is the captive finance company for Isuzu Commercial Truck of America. Exclusive programs, like the Isuzu iLease, are offered through authorized Isuzu dealers nationwide. The iLease is by far the most cost-effective option for qualifying customers, allowing them to take advantage of low monthly payments. Ask your Isuzu dealer for more information on Isuzu Finance offerings that will best fit your business needs!

